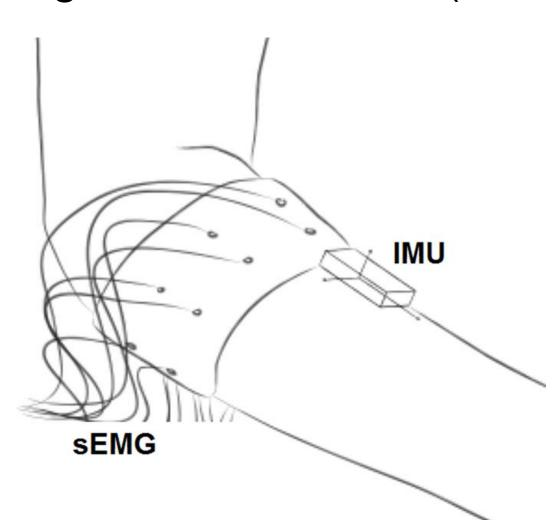




Introduction

The use of surface electromyography (sEMG) to control upper-limb prostheses requires expensive medical equipment to get accurate results. Biopotentials acquisition is affected by many factors, substantially by the limb position effect [2]. A hybrid sEMG activated embedded system combined with Inertial Measurement Units (IMU) is proposed in order to increase functionality and reduce costs of myoelectric controllers for multiple Degrees of Freedom (DOF) prostheses.



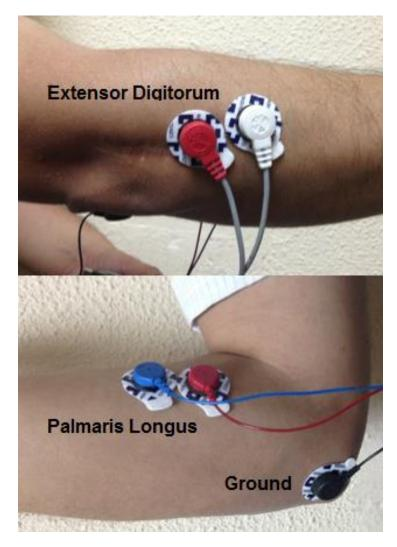
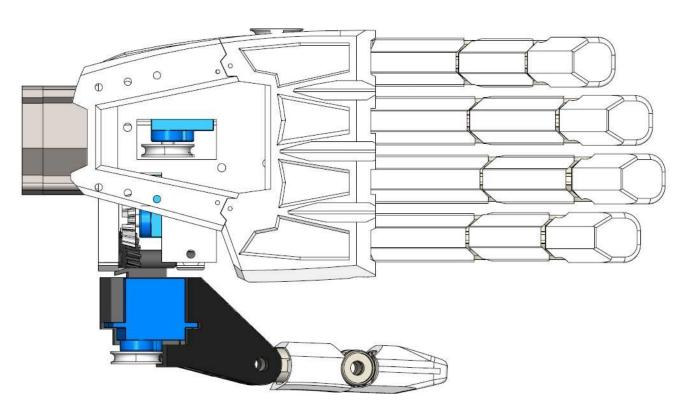


Fig.1. sEMG and IMU Human Computer Interface improvement.

limitations of Knowing the conventional prostheses and considering the elevated cost of a typical myoelectric prosthesis, some lowcost open source projects have been released and do not offer a wide range of user actions. A hybrid sEMG activated human computer interface based on inertial measurement units is proposed in order to increase the amount of postures that upperlimb bionic prostheses can perform.



A Hybrid sEMG Activated Human Computer Interface based on Inertial Measurement Unit

Julio Fajardo – werjevfh@galileo.edu, Alí Lemus – alilemus@galileo.edu Alan Turing Research Laboratory, FISICC, Universidad Galileo

Methods

I. System Architecture

The block diagram proposed below shows a controller based on Digital Signal Processing and Machine Learning in order to interpret the user intention and perform predefined hand postures. The controller takes advantage of arm motion and position, not only for solving the limb position effect, but also taking advantage of arm motion in order to implement new ways of human computer interfaces for bionic upper-limb prosthetics.

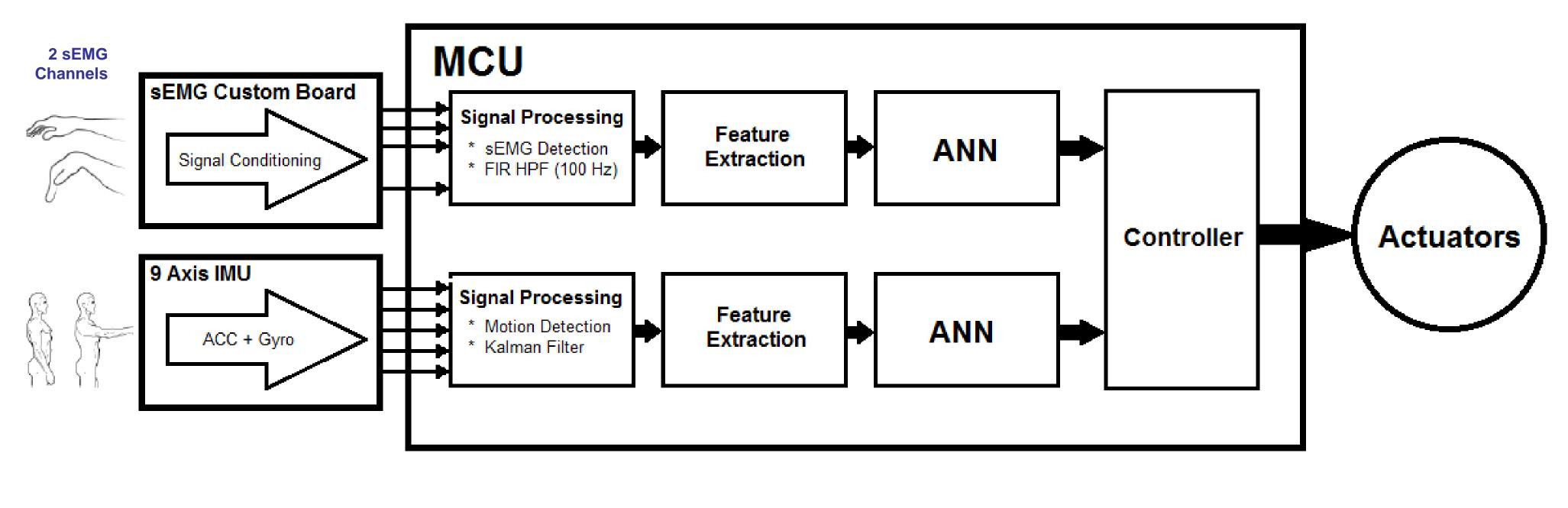


Fig.3.

System Architecture, sEMG processing and IMU processing stage details.

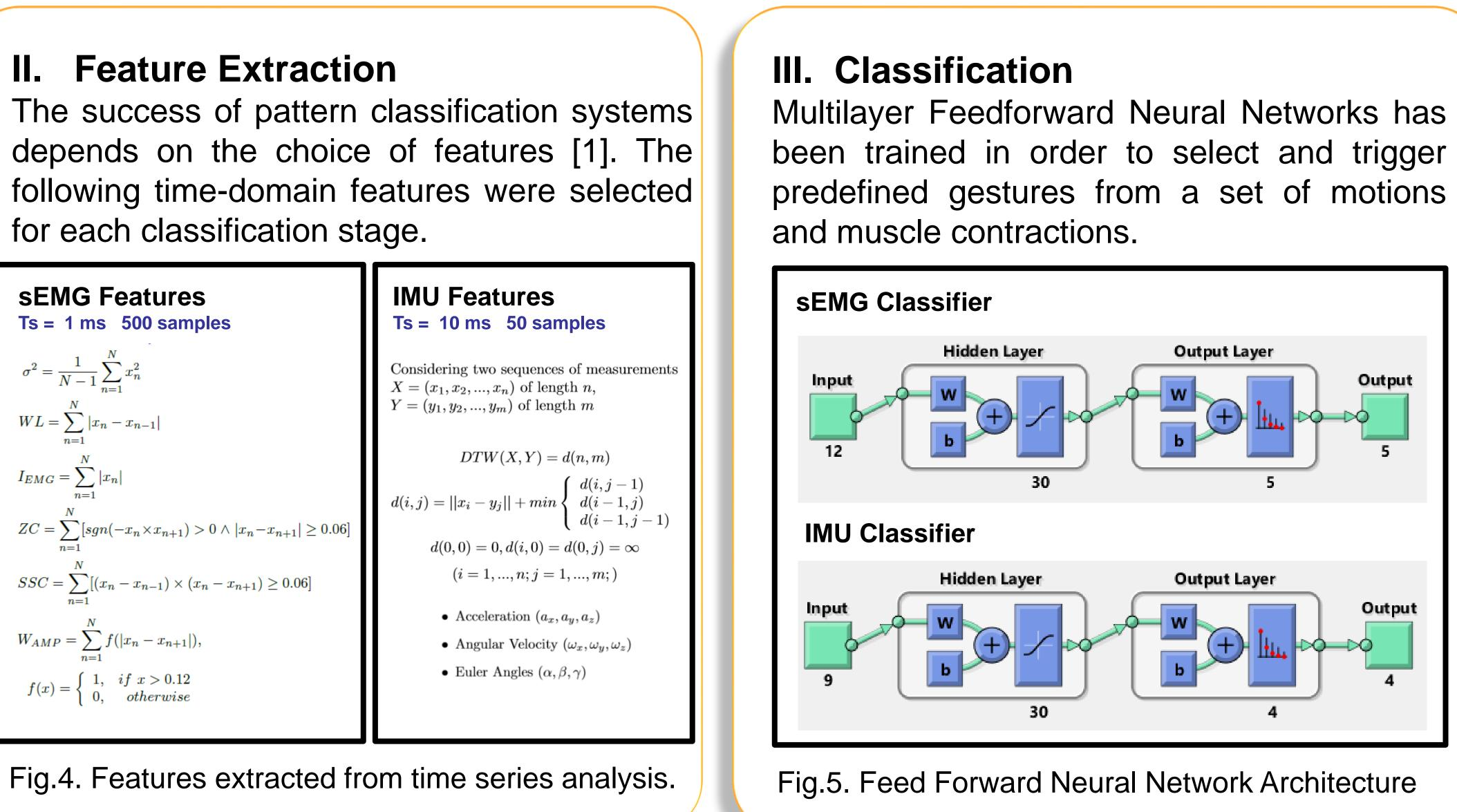




Fig.6. sEMG Pattern Recognition Confusion Matrix

		1	50 25.0%	0 0.0%	0 0.0%	0 0.0%	100% 0.0%
1		2	0 0.0%	50 25.0%	0 0.0%	0 0.0%	100% 0.0%
2		3	0 0.0%	0 0.0%	48 24.0%	2 1.0%	96.0% 4.0%
3 1		4	0 0.0%	0 0.0%	2 1.0%	48 24.0%	96.0% 4.0%
4	E C		100% 0.0%	100% 0.0%	96.0% 4.0%	96.0% 4.0%	
			1	2	3	4	

IMU Motion Classifier Confusion Matrix Fig.7.

The IMU Effe degr	a ct,
[1]	H.

Results

The performance of the motion classifiers and pattern recognition classifier is shown below.

$\overline{\bigcirc}$	1	100 20.0%	0 0.0%	0 0.0%	0 0.0%	0 0.0%	100% 0.0%
E-N	2	0 0.0%	97 19.4%	0 0.0%	5 1.0%	0 0.0%	95.1% 4.9%
	3	0 0.0%	0 0.0%	99 19.8%	0 0.0%	1 0.2%	99.0% 1.0%
	4	0 0.0%	3 0.6%	0 0.0%	95 19.0%	0 0.0%	96.9% 3.1%
	5	0 0.0%	0 0.0%	1 0.2%	0 0.0%	99 19.8%	99.0% 1.0%
P			97.0% 3.0%				98.0% 2.0%
		1	2	3	4	5	

Conclusion

esults show that combination of sEMG and as HCI, not only solves the Limb Position also improves the functionality of multi e of freedom prostheses.

References

I.P. Huang, C.Y. Chiang, "DSP-based controller for *multi-degree prosthetic hand"*, IEEE ICRA vol. 2, 2000. A. Fougner, E. Scheme, Adrian Chan, K. Englehart "Resolving the Limb Position Effect in Myoelectric Pattern Recognition", IEEE NSRE vol. 19, 2011.